Series IS12-PD





3/2-directional valve, Dual valve, IS12-PD series, size 1

- ISO 5599-1, ISO 13849-1
- 2 x 5/2
- Safe pressurization and exhaust■Qn = 1800 I/min (Exhaust)
- With spring return
- single solenoid
- Compressed air connection output G 1/4
- Electrical connection Plug, M12 Plug, EN 175301-803, form A
- Manual override without detent



Version Spool valve Sealing principle Soft sealing

Blocking principle Double base plate principle

Connection type Plate connection

Standards ISO 5599-1, ISO 13849-1

Working pressure min./max.

Control pressure min./max.

Ambient temperature min./max.

Medium temperature min./max.

0 ... 50 °C

0 ... 50 °C

Compressed air

Max. particle size 5 µm

Oil content of compressed air 0 ... 0.01 mg/m³

Protection class with connection IP65
Compatibility index 15
Duty cycle 100 %

Typ. switch-on time See table below

Switch-on time max. 18 ms

Typ. switch-off time 40 ms

Switch-off time max. 40 ms

Version sensor electronic PNP, with LED

Sensor connection Plug, M8, 3-pin, with knurled screw

Operating voltage sensor DC min./max. 10 ... 30 V DC

Voltage drop sensor U at Imax ≤ 2,5 V

Vibration resistance sensor 10 - 55 Hz, 1 mm Shock resistance sensor 30 g / 11 ms Cable length sensor 0.3 m

Protection class sensor acc. to DIN EN Class III

Protection class sensor acc. to DIN EN Class III 61140

Weight See table below



Technical data

Part No.		МО	Operational voltage DC	Voltage tolerance DC
R422003622			24 V	-10% / +10%
R422003623	jedija. Jedija		24 V	-10% / +10%
R422003624	9513		24 V	-10% / +10%
R422003625	9513		24 V	-10% / +10%
R422003189	200 F		24 V	-10% / +10%
R422003190	800 E		24 V	-10% / +10%
R422003191	200 F		24 V	-10% / +10%
R422003192	80.00 B		24 V	-10% / +10%

Part No.	Power consumption DC	Pilot	Nominal flow 1 ▶ 2	Nominal flow 4 ▶ 5
R422003622	4.5 W	External	800 l/min	1050 l/min
R422003623	4.5 W	Internal	800 l/min	1050 l/min
R422003624	4.4 W	External	800 l/min	1050 l/min
R422003625	4.4 W	Internal	800 l/min	1050 l/min
R422003189	4.5 W	External	800 l/min	1050 l/min
R422003190	4.5 W	Internal	800 l/min	1050 l/min
R422003191	4.4 W	External	800 l/min	1050 l/min
R422003192	4.4 W	Internal	800 l/min	1050 l/min

Part No.	Nominal flow 4ext ▶ 5	Working pressure min./max.	Typ. switch-on time
R422003622	700 l/min	1 10 bar	20 ms
R422003623	700 l/min	3.5 10 bar	20 ms
R422003624	700 l/min	1 10 bar	20 ms
R422003625	700 l/min	3.5 10 bar	20 ms
R422003189	700 l/min	1 10 bar	20 ms
R422003190	700 l/min	3.5 10 bar	30 ms
R422003191	700 l/min	1 10 bar	20 ms
R422003192	700 l/min	3.5 10 bar	30 ms

Part No.	Compatibility index	Electrical connection Pilot valve	Weight	Fig.	
R422003622	15	Plug M12	2.2 kg	Fig. 1	-
R422003623	15	Plug M12	2.2 kg	Fig. 1	-
R422003624	15	Plug EN 175301-803, form A	2.2 kg	Fig. 1	-
R422003625	15	Plug EN 175301-803, form A	2.2 kg	Fig. 1	-
R422003189	15	Plug M12	2.4 kg	Fig. 2	1)
R422003190	15	Plug M12	2.4 kg	Fig. 2	1)
R422003191	15	Plug EN 175301-803, form A	2.4 kg	Fig. 2	1)
R422003192	15	Plug EN 175301-803, form A	2.4 kg	Fig. 2	1)

Nominal flow Qn at 6 bar and $\Delta p = 1$ bar

¹⁾ Dual valve with integrated non-return valve. Guaranteed minimum opening pressure of the non-return valve is 0,3 bar., The safety function "safe venting" limited to category 1 and level PL = c.



Technical information

The min. control pressure must be adhered to, since otherwise faulty switching and valve failure may result!

The pressure dew point must be at least 15 °C under ambient and medium temperature and may not exceed 3 °C .

The oil content of compressed air must remain constant during the life cycle.

Use only the approved oils from AVENTICS. Further information can be found in the "Technical information" document (available in the MediaCentre).

When the valve is not actuated, the sensor sends a signal through pin 4 of the sensor connection.

When the valve is actuated, the sensor does not send a signal through pin 4 of the sensor connection.

The dual valve includes two IS12-PD-5/2-SR valves with position detection and fulfills the safety function "safe venting" and "protection against unexpected start up." The dual valve permits use in categories 3 and 4 in accordance with ISO 13840.1 to ach

"protection against unexpected start-up". The dual valve permits use in categories 3 and 4 in accordance with ISO 13849-1 to achieve a control system performance level (PL) of up to PL = e.

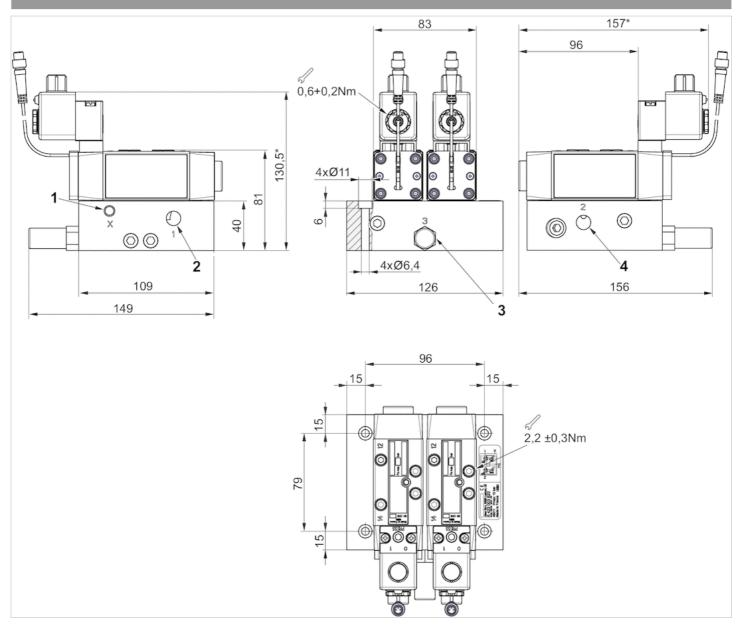
On its own, the valve with position detection is not a safety component and is not a complete safety solution. It is designed to increase the diagnostic coverage (DC) of the control system.

For use in categories 3 to 4, additional requirements of DIN EN ISO 13849-1:2008-12 (e.g. CCF, DC, PLr, software, systematic errors) are taken into consideration by the user.

Housing	Polyamide Aluminum
Seals	Acrylonitrile butadiene rubber



Dimensions, Fig. 1

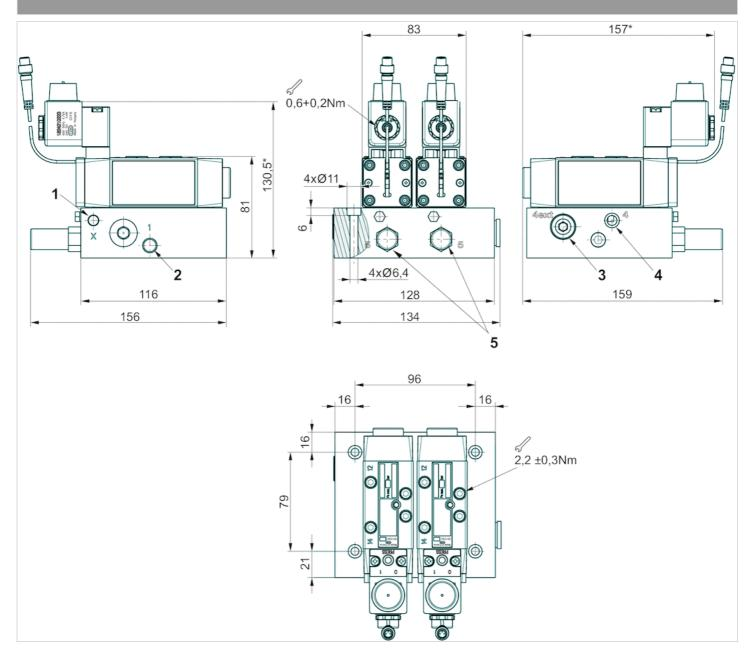


- *) max.
- 1) External pilot pressure G1/8
- 2) Input pressure G1/4
- 3) Exhaust G 1/4
- 4) Output pressure G1/4





Dimensions, Fig. 2, Dual valve with integrated non-return valve



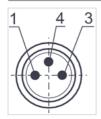
- *) max
- 1) External pilot pressure G1/8
- 2) Input pressure G1/4
- 3) Exhaust in with non-return valve G1/4
- 4) Output pressure G1/4
- 5) Exhaust G 1/4





Pin assignments

PIN assignment sensor



Pin assignment:

1 = (+)

3 = (-)

4 = (OUT)



3/2-directional valve, Dual valve, IS12-PD series, size 2

- ISO 13849-1
- Safe pressurization and exhaust■Qn = 3000 I/min (Exhaust)
- With spring return
- single solenoid
- Compressed air connection output G 1/2
- Electrical connection Plug, M12 Plug, EN 175301-803, form A
- Manual override with detent



Version Spool valve Sealing principle Soft sealing

Blocking principle Double base plate principle

Connection type Plate connection ISO 13849-1 Standards Working pressure min./max. See table below Control pressure min./max. 3 ... 10 bar 0 ... 50 °C Ambient temperature min./max. Medium temperature min./max. 0 ... 50 °C Medium Compressed air

Max. particle size 5 µm

Oil content of compressed air 0 ... 0.01 mg/m³

Protection class with connection IP65 Compatibility index 15 Duty cycle 100 % 20 ms Typ. switch-on time Typ. switch-off time 50 ms

Version sensor electronic PNP, with LED Sensor connection M8x1, 3-pin, with knurled screw

Operating voltage sensor DC min./max. 10 ... 30 V DC

Voltage drop sensor U at Imax ≤ 2,5 V

Vibration resistance sensor 10 - 55 Hz, 1,5 mm

Shock resistance sensor 30 g / 11 ms Cable length sensor 0.3 m

Protection class sensor acc. to DIN EN Class III

61140

Weight 3.7 kg



Technical data

Part No.		MO	Operational voltage DC	Voltage tolerance DC
R422003729	9012		24 V	-10% / +10%
R422003730	9512		24 V	-10% / +10%
R422003980	9513		24 V	-10% / +10%
R422003982	onta onta		24 V	-10% / +10%

Part No.	Power consumption DC	Pilot	Nominal flow 1 ▶ 2	Nominal flow 2 ► 3
R422003729	4.5 W	External	1950 l/min	3000 l/min
R422003730	4.5 W	Internal	1950 l/min	3000 l/min
R422003980	4.4 W	External	1950 l/min	3000 l/min
R422003982	4.4 W	Internal	1950 l/min	3000 l/min

Part No.	Working pressure min./max.	Compatibility index	Electrical connection Pilot valve
R422003729	1 10 bar	15	Plug M12
R422003730	3 10 bar	15	Plug M12
R422003980	1 10 bar	15	Plug EN 175301-803, form A
R422003982	3 10 bar	15	Plug EN 175301-803, form A

Nominal flow Qn at 6 bar and $\Delta p = 1$ bar

Technical information

The min. control pressure must be adhered to, since otherwise faulty switching and valve failure may result!

The pressure dew point must be at least 15 °C under ambient and medium temperature and may not exceed 3 °C .

The oil content of compressed air must remain constant during the life cycle.

Use only the approved oils from AVENTICS. Further information can be found in the "Technical information" document (available in the MediaCentre).

When the valve is not actuated, the sensor sends a signal through pin 4 of the sensor connection.

When the valve is actuated, the sensor does not send a signal through pin 4 of the sensor connection.

The dual valve includes two IS12-PD-5/2-SR valves with position detection and fulfills the safety function "safe venting" and

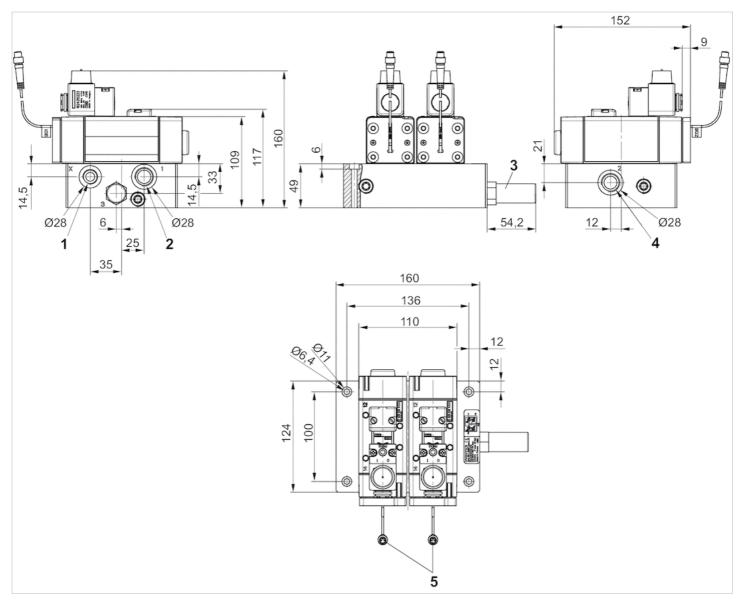
"protection against unexpected start-up". The dual valve permits use in categories 3 and 4 in accordance with ISO 13849-1 to achieve a control system performance level (PL) of up to PL = e.

On its own, the valve with position detection is not a safety component and is not a complete safety solution. It is designed to increase the diagnostic coverage (DC) of the control system.

For use in categories 3 to 4, additional requirements of DIN EN ISO 13849-1:2008-12 (e.g. CCF, DC, PLr, software, systematic errors) are taken into consideration by the user.

Housing	Polyamide Aluminum
Seals	Acrylonitrile butadiene rubber

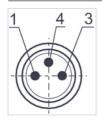




- 1) External pilot pressure G3/8
- 2) Input pressure G1/2
- 3) Exhaust G 1/2
- 4) Output pressure G1/2
- 5) Sensor plug M8, 3-pin

Pin assignments

PIN assignment sensor



Pin assignment:



1 = (+) 3 = (-) 4 = (OUT)





- Socket, M12x1, 4-pin, A-coded, straight, 180°
- UL (Underwriters Laboratories)
- unshielded



Connection type Screws

Ambient temperature min./max. -40 ... 85 °C

Operational 48 V AC/DC voltage

Protection class IP67

Weight 0.015 kg

<u></u>
l1>———
2)———
3>
4 >
L

Technical data

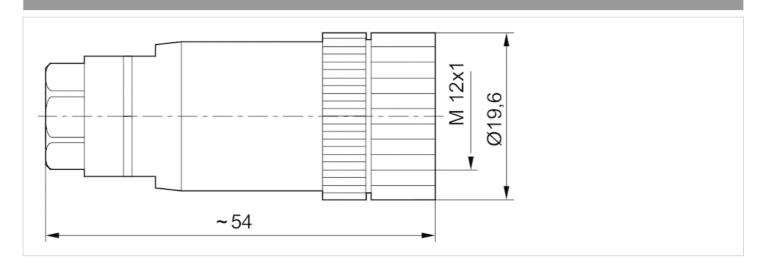
Part No.	Max. current	suitable cable-Ø min./max
1834484177	4 A	4 / 6 mm

Material	
Housing	Polyamide

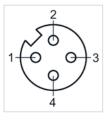




Dimensions



Pin assignments







- Socket, M12x1, 4-pin, A-coded, straight, 180°
- UL (Underwriters Laboratories)
- unshielded



Connection type Screws

Ambient temperature min./max. -25 ... 90 °C

Operational 48 V AC/DC

voltage

Protection class IP67
Weight 0.029 kg

The delivered product may vary from that

in the illustration.

E.E	
ļ1> 	-
[2) <u> </u>	-
3 >	-
4 >	-
Li	

Technical data

Part No.	Max. current	suitable cable-Ø min./max
8941054324	4 A	4 mm

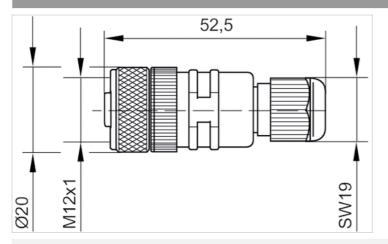
Technical information

The specified protection class is only valid in assembled and tested state.

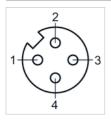
Material	
Housing	Polybutyleneterephthalate
Seals	Fluorocarbon caoutchouc



Dimensions



Pin assignments







- Socket, M12x1, 4-pin, A-coded, angled, 90°
- unshielded



Connection type Screws

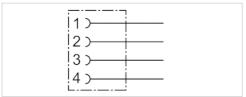
Ambient temperature min./max. -25 ... 90 °C

Operational 48 V AC/DC

voltage

Protection class IP67

Weight 0.027 kg



Technical data

Part No.	Max. current	suitable cable-Ø min./max
8941054424	4 A	4 mm

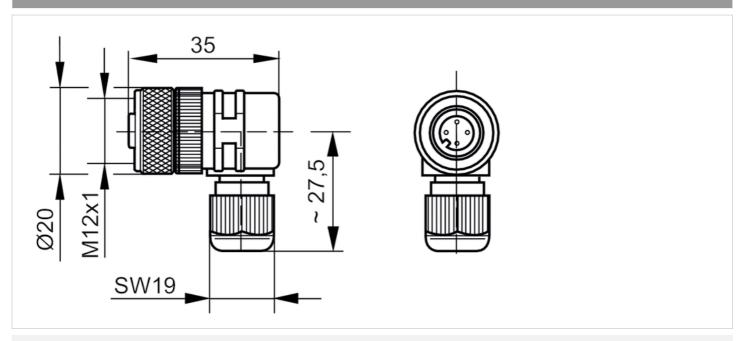
Technical information

The specified protection class is only valid in assembled and tested state.

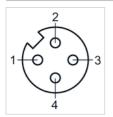
Material	
Housing	Polybutyleneterephthalate
Seals	Fluorocarbon caoutchouc



Dimensions



Pin assignments







- Socket, M12x1, 4-pin, A-coded, angled, 90°
- unshielded



Connection type Screws

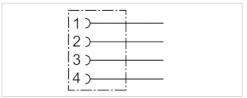
Ambient temperature min./max. -40 ... 85 °C

Operational 48 V AC/DC

voltage

Protection class IP67

Weight 0.016 kg



Technical data

Part No.	Max. current	suitable cable-Ø min./max
1834484178	4 A	4 mm

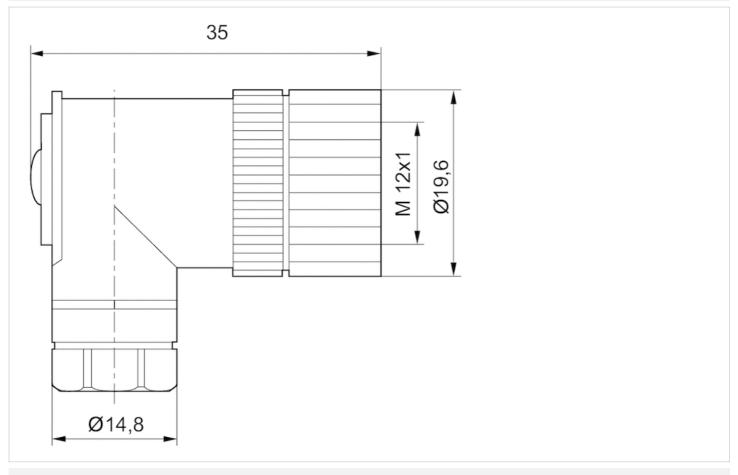
Technical information

The specified protection class is only valid in assembled and tested state.

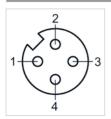
Material	
Housing	Polyamide



Dimensions



Pin assignments







- Socket M12x1 5-pin A-coded straight 180°
- open cable ends
- with cable
- unshielded



Ambient temperature min./max. -25 ... 70 °C

Operational 48 V AC/DC

voltage

Protection class

Protection class IP67
Wire cross-section 0.34 mm²
Weight 0.122 kg

11) BN 2) WH 13) BU 4) BK 15)	
---------------------------------------	--

Technical data

Part No.	Max. current	Number of wires	Cable-Ø	Cable length
1834484256	4 A	4	5.2 mm	3 m

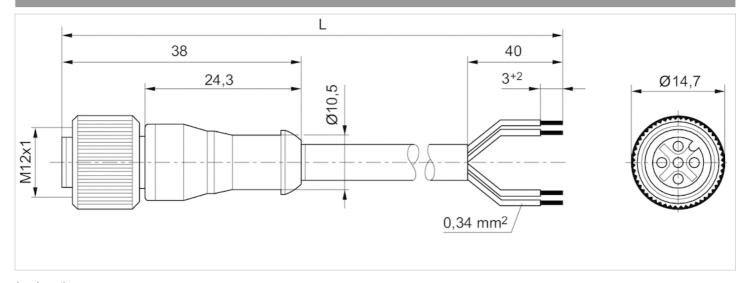
Technical information

The specified protection class is only valid in assembled and tested state.

Material	
Cable sheath	Polyurethane

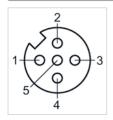


Dimensions



L = length

Pin assignments



- (1) BN=brown
- (2) WH=white
- (3) BU=blue
- (4) BK=black
- (5) not assigned





- Socket M12x1 5-pin A-coded angled 90°
- open cable ends
- for DeviceNet
- with cable
- unshielded



Ambient temperature min./max. -40 ... 85 °C

Operational 48 V AC/DC

voltage

Protection class IP65

Wire cross-section 0.34 mm²

Weight 0.126 kg

	1) 2) 3) 4)	BN WH BU BK
i5) !	4 >	BK

Technical data

Part No.	Max. current	Number of wires	Cable-Ø	Cable length
1834484259	4 A	4	5.2 mm	3 m

Technical information

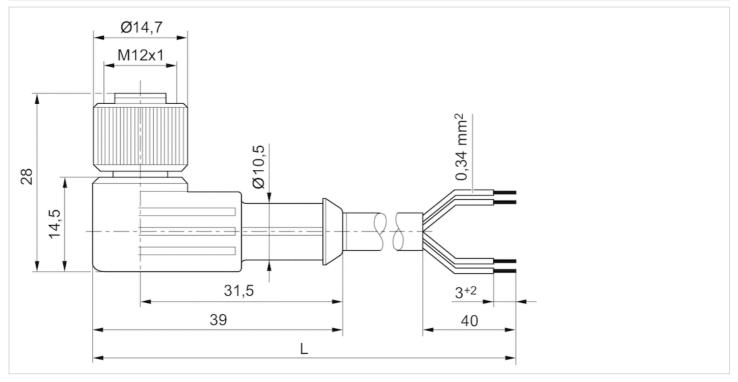
The specified protection class is only valid in assembled and tested state.

Material	
Cable sheath	Polyurethane



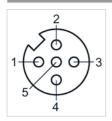


Dimensions



L = length

Pin assignments



- (1) BN=brown
- (2) WH=white
- (3) BU=blue
- (4) BK=black
- (5) not assigned

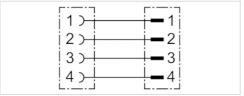




- Socket M12x1 4-pin A-coded straight 180°
- Plug M12x1 4-pin A-coded straight 180°
- EN 61076-2-101
- with cable
- unshielded



Ambient temperature min./max. -40 ... 105 °C
Protection class IP65 IP67 IP68 IP69
Wire cross-section 0.34 mm²
Weight 0.258 kg



Technical data

Part No.	Max. current	Number of wires	Bending radius min.	Cable-Ø	Cable length	Delivery unit
R402003760	4 A	4	45 mm	4.5 mm	5 m	1 piece

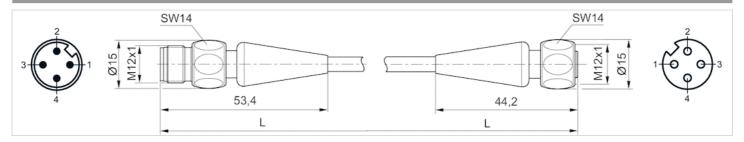
Technical information

The specified protection class is only valid in assembled and tested state.

Material	
Housing	Polypropylene
Seals	Ethylene propylene diene monomer rubber
Cable sheath	Polyvinyl chloride



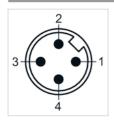
Dimensions

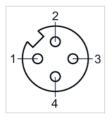


L = cable length

Pin assignments

Plug pin assignment









- Socket M12x1 5-pin A-coded straight 180°
- Plug M12x1 5-pin A-coded angled 90°
- with cable
- suitable for dynamic laying
- unshielded



Ambient temperature min./max. -25 ... 85 °C

Operational 48 V AC/DC

voltage

Protection class IP68

Wire cross-section 0.34 mm²

Mounting screw tightening torque 0.8 Nm

Weight 0.114 kg



Technical data

Part No.	Max. current	Number of wires	Bending radius min.	Cable-Ø	Cable length
R412021694	4 A	5	50 mm	5 mm	2 m

suitable for dynamic laying

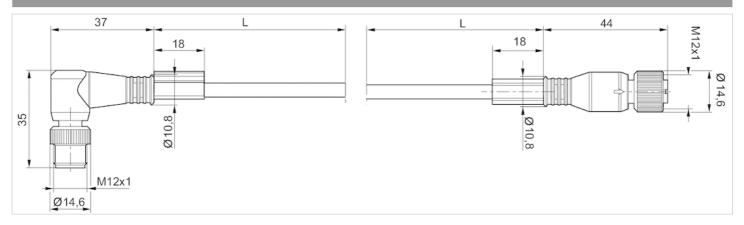
Technical information

The specified protection class is only valid in assembled and tested state.

Material	
Housing	Polyurethane
Cable sheath	Polyurethane



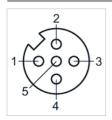
Dimensions



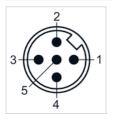
L = length

Pin assignments

Pin assignment, socket



Plua pin assianment







Valve plug connector, series CON-VP

- Socket, 2+E, angled, 90°
- EN 175301-803
- unshielded



Connection type Screws

Ambient temperature min./max. -40 ... 90 °C

Protection class IP65

Mounting screw tightening torque 0.4 Nm

Weight 0.03 kg



Technical data

Part No.	Max. current	Contact assignment	suitable cable-Ø min./max
1834484048	10 A	2+E	6 / 8 mm

Profile seal

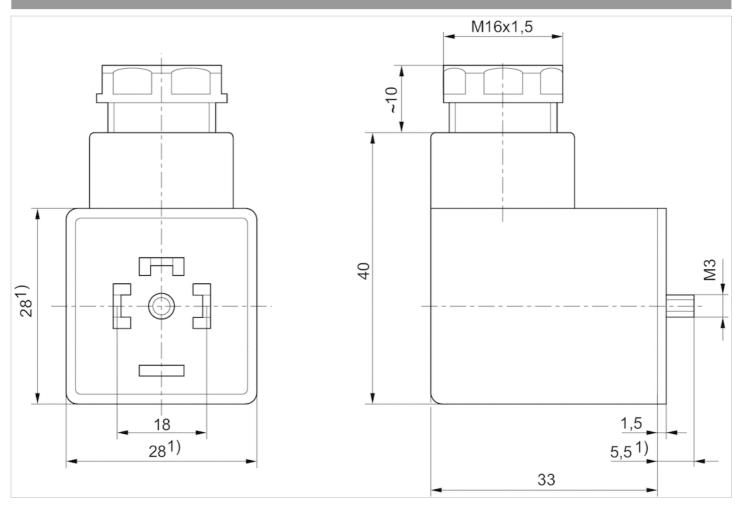
Technical information

The specified protection class is only valid in assembled and tested state.

Material	
Seals	caoutchouc/butadiene caoutchouc



Dimensions



1) Max.





Valve plug connector, series CON-VP

- Socket form A 2+E angled 90°
- open cable ends 3-pin
- with cable
- unshielded



Ambient temperature min./max. -20 ... 80 °C
Operational 230 V AC/DC

voltage

Protection class IP67
Wire cross-section 0.75 mm²
Mounting screw tightening torque 0.4 Nm
Weight 0.2 kg



Technical data

Part No.	Contact assignment	Number of wires	Cable-Ø	Cable length	Fig.
1834484160	2+E	3	5.9 mm	3 m	Fig. 1

Scope of delivery incl. flat gasket

Technical information

The specified protection class is only valid in assembled and tested state.

Material	
Seals	caoutchouc/butadiene caoutchouc
Cable sheath	Polyvinyl chloride



Fig.

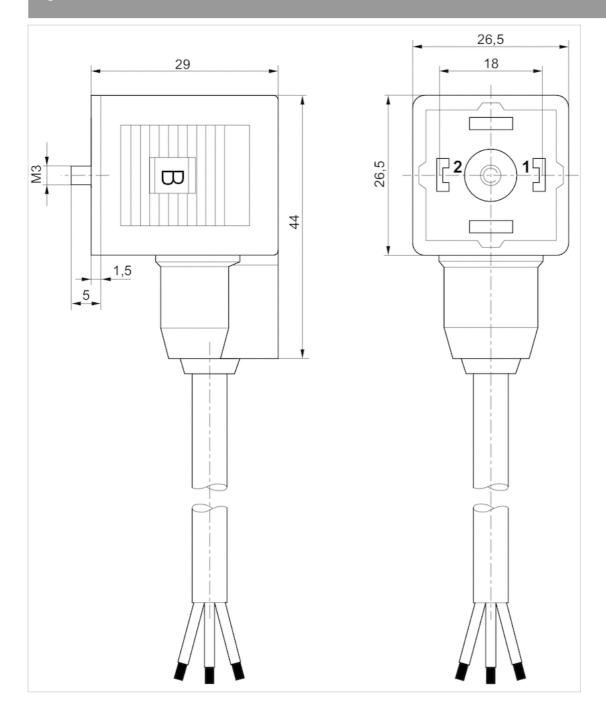
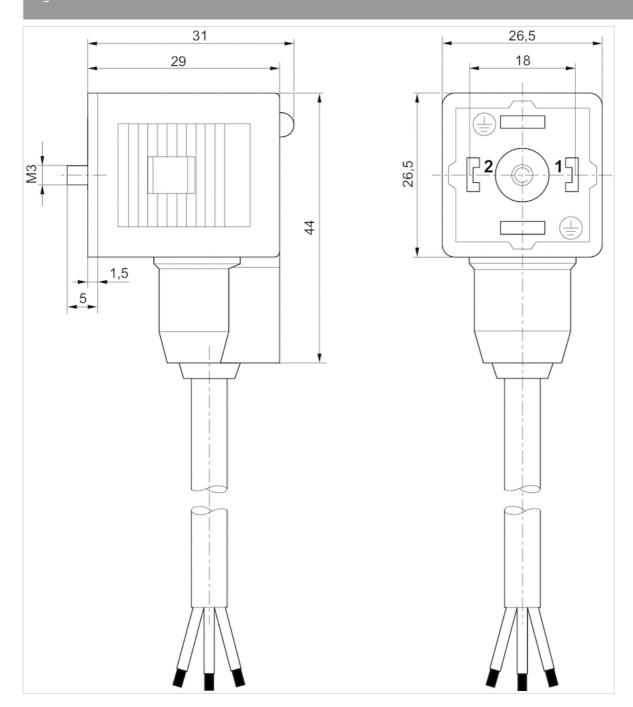





Fig. 2



Efficient pneumatic solutions, our program: cylinders and drives, valves and valve systems, air supply management



Visit us: Emerson.com/Aventics

Your local contact: Emerson.com/contactus







Twitter.com/EMR_Automation

An example configuration is depicted on the title page. The delivered product may thus vary from that in the illustration. Subject to change. This Document, as well as the data, specifications and other information set forth in it, are the exclusive property of AVENTICS GmbH. It may not be reproduced or given to third parties without its consent. Only use the AVENTICS products shown in industrial applications. Read the product documentation completely and carefully before using the product. Observe the applicable regulations and laws of the respective country. When integrating the product into applications, note the system manufacturer's specifications for safe use of the product. The data specified only serve todescribe the product. No statements concerning a certain condition or suitability for a certain application can be derived from our information. The information given does not release the user from the obligation of own judgment and verification. It must be remembered that the products are subject to a natural process of wear and aging.

The Emerson logo is a trademark and service mark of Emerson Electric Co. Brand logotype are registered trademarks of one of the Emerson family of companies. All other marks are the property of their respective owners. © 2017 Emerson Electric Co. All rights reserved. 2019-03

